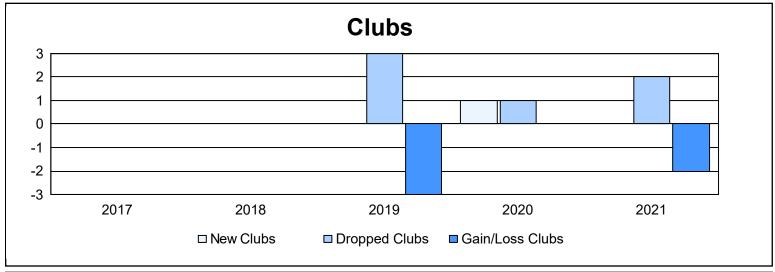
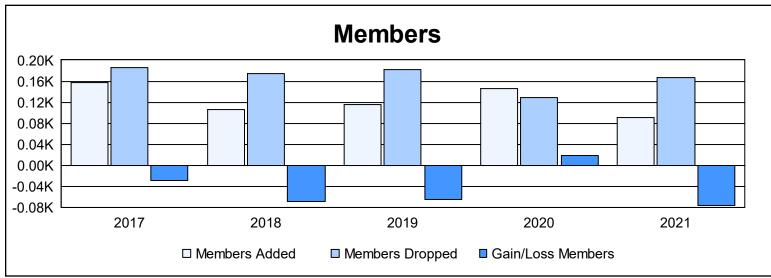
District 18 L

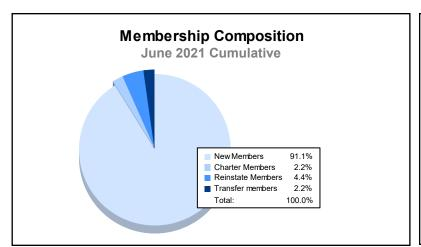
As of June 2021 Cumulative

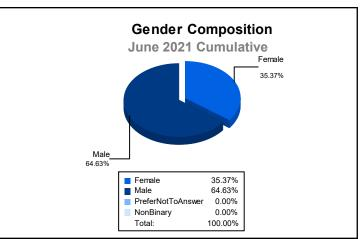
Year	New Clubs	Dropped Clubs	Gain/ Loss Clubs	New Members	Charter Members	Reinstate Members	Transfer Members	Total Member Added	Total Members Dropped	Gain/ Loss Members
2016-2017	0	0	0	145	1	2	9	157	186	-29
2017-2018	0	0	0	97	2	0	7	106	174	-68
2018-2019	0	3	-3	106	0	5	5	116	182	-66
2019-2020	1	1	0	111	25	4	6	146	128	18
2020-2021	0	2	-2	82	2	4	2	90	166	-76
Average	0	1	-1	108	6	3	6	123	167	-44





MBR0065 Page 1 of 2 5/10/2022 2:55:06AM





MBR0065 Page 2 of 2 5/10/2022 2:55:06AM